

22nd September 2023

NPCI/2023-24/BBPS/012

Τo,

All BBPOUs Bharat Bill Payment System, NPCI Bharat BillPay Ltd.

Respected Sir/Madam,

Subject: Re-enforcement of Branding Guidelines of Bharat Bill Payment System

Bharat Bill Payment System (hereinafter referred to as "BBPS") is committed to its objective of providing an integrated, accessible, and interoperable bill payment system that is secured through an active monitoring mechanism, eliminating the risk of unscrupulous activities, thereby assuring trust and confidence amongst stakeholders and customers.

The key to the success of BBPS lies in fostering trust, confidence, and comfort in the mind of the customers and system participants. In this regard, BBPS has issued guidelines on Marketing and Brand positioning of the pan-India Bharat Bill Payment System vide. **Brand Identity Guidelines**.

The Brand Logo is an intellectual property of BBPS, and BBPOUs including Als must ensure its usage as defined in the guidelines published by BBPS from time to time.

Recently, BBPS has observed instances of unauthorized usage of the Logo by BBPOUs and Als. The observations are explained below:

- 1. Categories not yet live with BBPS, are being displayed under BBPS section.
- 2. Billers, not yet live with BBPS, are being displayed under BBPS section.
- 3. "B" mnemonic / "Bharat BillPay" logo is being used in the screens and receipts for the categories and billers mentioned above in Point 1 and 2.
- 4. "B" mnemonic / assured logo is being used for ON-US transactions and / or receipt provided to customers for such transactions.

These instances are in breach of the Branding Guidelines issued by BBPS. Unauthorised use of BBPS Logo is prohibited without the prior written consent of BBPS. The members are advised to ensure that only the categories and billers which are live on BBPS are shown in the "B" bill payment section. Also, the members are advised to ensure the "Bharat BillPay" logo is displayed in advertisements and / or marketing campaigns initiated by them.

The BBPOUs are reiterated to take note of the Branding Guidelines issued by BBPS and ensure adherence to the standards mentioned therein, for transactions done by them and their Als, in order to avoid disciplinary action.

ours Sincerely, letived sopur chaturvedi

Bharat Bill Payment System, NPCI Bharat BillPay Ltd.

Enclosure - Brand Identity Guidelines

NPCI Bharat BillPay Limited

(A wholly owned subsidiary of NPCI)

Registered Office: 1001 A, The Capital, BWing10<sup>tt</sup> Floor, Bandra Kurla Complex, Bandra (E), Mumbai400051.T:+912240009100F:+9122 40009101, Email id: bbps@npci.org.in Website:<u>www.bharatbillpay.com</u>, CIN: U67190MH2020PLC351595





# **BRAND GUIDELINES**

## Table of Content

#### 1. The Brand

2. Mnemonic

- 3. Vertical logo & colours
- 4. The logo size
- 5. Horizontal logo & colours
- 6. The logo size
- 7. Be Assured Guideline & Usage
- 8. The logo & colour
- 9. Font
- 10. Brand Journey

#### Stage 1

- 11. Mobile App
- 12. Website
- 13. Improper Usage

#### Stage 2

14.	Mobile App Landing Page
15.	Website/ Net Banking Landing Page
16.	Improper Usage
17.	Mobile App Landing Page
18.	Website/ Net Banking Landing Page
19.	Improper Usage
Stage 3	

- 20. Mobile Confirmation Page
- 21. Online receipt
- 22. Receipt
- 23. Paper receipt

#### Other Services

- 24. Queries
- 25. Service Complaint
- 26. Complaint Status

#### Partner Collaterals

27.	Poster
28.	Logo Usage
29.	Flanges
30.	Stickers
31.	PPT Slides
32.	Poster
33.	Logo Usage

## **The Brand**

Bharat BillPay - The One stop destination for all recurring payments. Bharat Bill Payment System is a Reserve Bank of India (RBI) conceptualised system driven by National Payments Corporation of India (NPCI) for payment of all bills providing an interoperable and accessible "Anytime Anywhere" bill payment service to all customers across India with certainty, reliability and safety of transactions.

## **Mnemonic**

The Bs of Bharat BillPay come together to form the Bharat BillPay logo unit. The P is placed on top of an uppercase B to create a simple, yet clever mnemonic that creates a unique property for the brand which is easily identifiable. Together, the new B mnemonic stands for the best solution there is for bill payments.

# BHARAT BILLPAY B+b+P=B

## Vertical Bharat BillPay Logo & Colours

The primary colours used for the Bharat BillPay logo have been taken from the NPCI colour palette. The 2 shades of orange bring an element of the future and freshness to this new solution for bill payments, while the blue represents the technology that powers the Bharat BillPay platform.



# The Logo Size

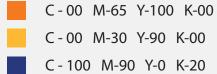
The Bharat BillPay logo can be used in multiple sizes but the size cannot be lesser than 20mm in height as shown here.



# The Logo Size

The Bharat BillPay logo should have a muinimum clear space of letter 'B' of the word 'Bharat' on all sides. The clear space around the logo should be increased in the multiples of the letter 'B'.





## Horizontal Bharat BillPay Logo & Colours

This logo can only be used incase the usage of vertical Bharat BillPay logo is limited in the available space.









## The Logo Size

The Bharat BillPay logo can be used in multiple sizes but the size cannot be lesser than 20mm as shown here.















# **BASSURED LOGO GUIDELINE AND USAGE**

## The Logo & Colours

The primary colours used for the B Assured logo have been taken from the Bharat BillPay colour palette. The 2 shades of orange bring an element of the future and freshness to this new solution for bill payments.







### Font

The official typeface for Bharat BillPay is Helvetica and the Helvetica family. The Helvetica font is designed for easy reading and offers a clean and sharp typeface, much like the ease and simplicity that Bharat BillPay brings to bill payments.

#### Helvetica Neue - Italic

ABCDEFGHIJKLMNOPQRSTUVWXYZ abcdefghijklmnopqrstuvwxyz 1234567890

#### HelveticaEXT - Normal

ABCDEFGHIJKLMNOPQRSTUVWXYZ abcdefghijklmnopqrstuvwxyz 1234567890 Helvetica Neue - Light

#### ABCDEFGHIJKLMNOPQRSTUVWXYZ abcdefghijklmnopqrstuvwxyz 1234567890

#### Helvetica Neue - Regular

ABCDEFGHIJKLMNOPQRSTUVWXYZ abcdefghijklmnopqrstuvwxyz 1234567890

#### Helvetica Neue - Medium

A B C D E F G H I J K L M N O P Q R S T U V W X Y Z a b c d e f g h i j k l m n o p q r s t u v w x y z 1 2 3 4 5 6 7 8 9 0

#### Helvetica Neue - Bold

#### A B C D E F G H I J K L M N O P Q R S T U V W X Y Z a b c d e f g h i j k l m n o p q r s t u v w x y z 1 2 3 4 5 6 7 8 9 0

Helvetica Neue - Condenced Bold

#### A B C D E F G H I J K L M N O P Q R S T U V W X Y Z a b c d e f g h i j k l m n o p q r s t u v w x y z 1 2 3 4 5 6 7 8 9 0

Helvetica Rounded LT STD - Bold

A B C D E F G H I J K L M N O P Q R S T U V W X Y Z a b c d e f g h i j k l m n o p q r s t u v w x y z 1234567890

## **Brand Journey**

The Brand Guidelines encompasses the use of Bharat BillPay brand during a consumers journey while making various recurring payments. The partners i.e. BBPOUs, Agent-Institutions etc. must incorporate the below steps across their Bharat BillPay enabled channels i.e. Mobile App/website/net-banking/retail points etc.

Stage-1. Use of B mnemonic at the entry of the channel wherever bill payment is being used. The Brand should be commensurate and prominent within the Partners/Stakeholders design construct.

Stage-2. Bharat BillPay logo (horizontal/vertical) must be used in the below steps

Section	Bharat BillPay Logo
Selection of any Biller-part of Bharat BillPay	Mandatory
Bill Fetch Screen	Mandatory
Bill Payment Screen	Mandatory
Transaction Status History	Mandatory
Complaint Management	Mandatory

Stage-3. Be-Assured logo must be used in the payment confirmation page and/or receipt page

Section	Be-Assured logo
Payment Confirmation	Mandatory
Receipt (Digital and Physical)	Mandatory



The B mnemonic must be used in the entry of app/website enabled with Bharat BillPay. The B mnemonic denotes that all recurring payments can be done with Bharat BillPay. All bill payments/recurring payment tab to use the B mnemonic

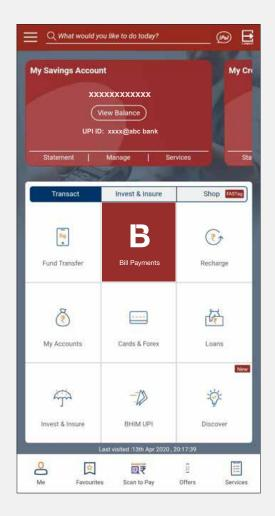
# Mobile App

Usage of 'B' mnemonic on the entry of Mobile app/banking/wallet

12:00 uil D	12:00 uil D Logo Q	12:00 uil D Logo Q
HELLO!	HELLO!	HELLO!
8	8	8
B Bill Credit Loan FD Payments Card	B Pay Credit Loan FD Bills Card	Bill Credit Loan FD Pay Card
Services	Services	Services
Shopping Travel Offers Property	Shopping Travel Offers Property	Shopping Travel Offers Property

## **Mobile App**

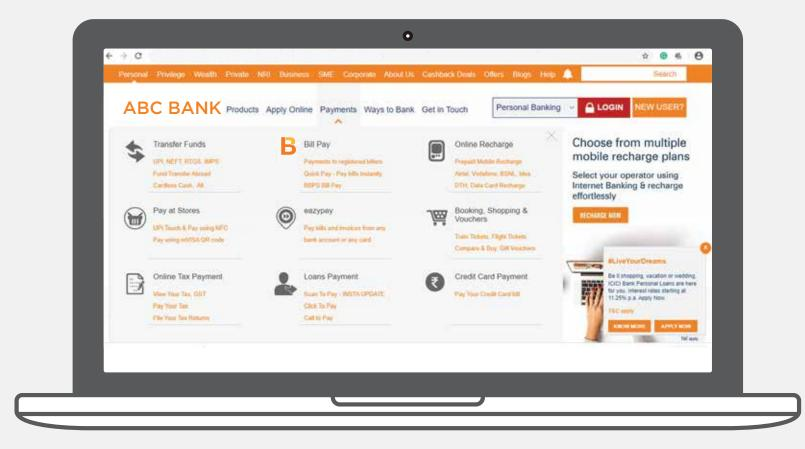
Usage of B mnemonic for mobile app/banking/wallet with a dark background



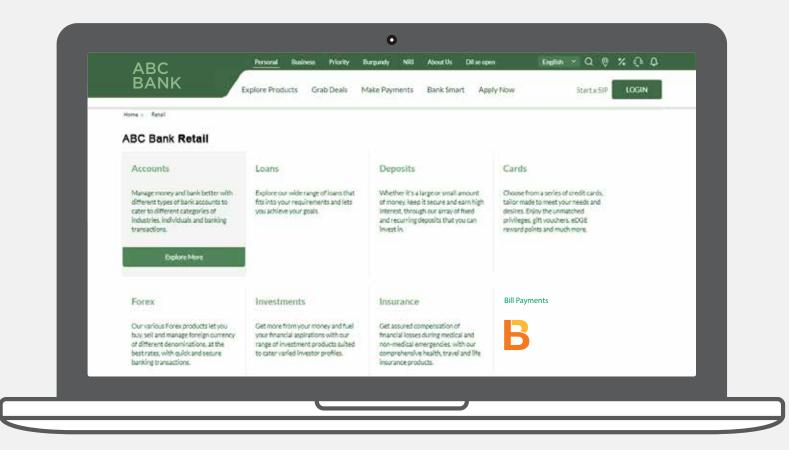


Ay Savings Accou	nt	My C
	****	
~	/iew Balance	
	): xxxx@abc bank	
Statement	Manage Serv	ices S
Transact	Invest & Insure	Shop HASTed
	B	(₹)
Fund Transfer	Bill Pay	Recharge
8		志
Q	_	<u></u>
My Accounts	Cards & Forex	Loans
~~~~~~~~~~~~~~~~~~~~~~~~~~~~~~~~~~~~~~		-Q:-
Invest & Insure	BHIM UPI	Discover
_	Last visited :13th Apr 2020 , 2	3.17.39

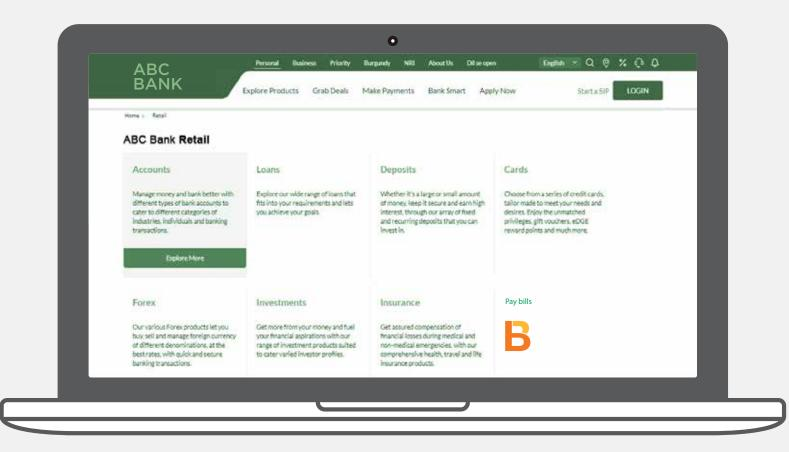
Usage of B mnemonic on website/net-banking in a dropdown page



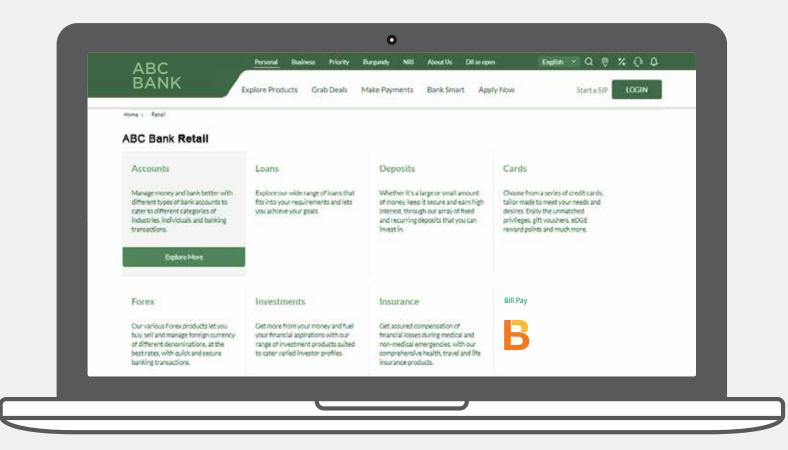
The B mnemonic in website/entry page



The B mnemonic in website/entry page




The B mnemonic in website/entry page



# Improper Usage

Usage of the 'B' mnemonic should be as specified in the coming slide and it should be strictly adhered.

Here are some examples of how not to use the 'B' mnemonic.

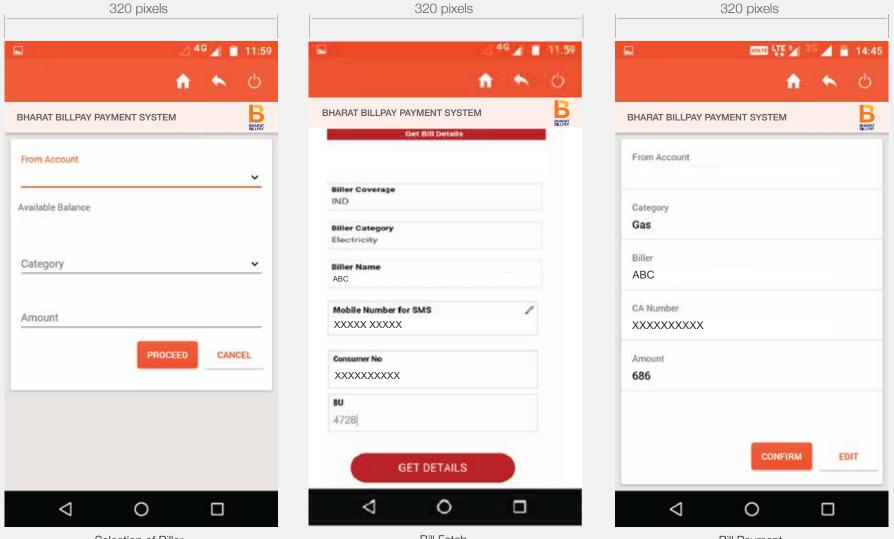




The Bharat BillPay Vertical logo to be used on selection of biller, bill fetch and bill payment screens. In the case stakeholders guidelines don't permit use of vertical logo, horizontal logo may be used

## Mobile App landing page

Bharat BillPay logo, when used on mobile app/wallet etc. should be present on the top right-hand corner of the page with optimum visibility



Selection of Biller

Bill Fetch

Bharat BillPay logo, when used on net-banking or website etc. should be present on the top right-hand corner of the page with optimum visibility

1024 pixels					
NetBanking					BHARAT BILLPAY Exit
My Bills	Bharat Bill Paym	ent System (BBPS) Bille	rs		
My Billers	Please select your biller from category, location and the specific biller or by entering biller name that you wish to add.				
Bharat Bill Payment 🔹 🔻					
BBPS Instapay	BBPS Billers				
Query Transaction	Biller Catego	ory		Biller Name	
Check BBPS Complaint status	Select Biller			Select Biller	
Complaint History	Category*	== Select Biller Category ==	Ŧ	Biller Name*	My Postpaid
	Location	== Select Biller Location ==	Ŧ		
Raise Service Complaint	Biller*	== Select Biller ==	<b>v</b>		

Selection of Biller

Bharat BillPay logo, when used on net-banking or website etc. should be present on the top right-hand corner of the page with optimum visibility

		1024 pixels	
			BHARAT BILLPAY
4-s	elect Biller		
Pa	event Paid Prepaid event Details event Details event Details event Details event Details event Details	Mobile No : XXXXXXXX Account No : XXX-XXXXXX Invoice No : XXXXXXXX Invoice Date : 24/04 Due Date : 24/06	
	Back	Continue	

Bill Fetch

Bharat BillPay logo, when used on net-banking or website etc. should be present on the top right-hand corner of the page with optimum visibility

	1024 pixels		
			BHARAT BILLPAY
←View & Pay			
My Postpaid		When To Pay Pay Now	<u>.</u>
Mobile Number     Customer Number       XXXXXXXXXXX     NA		Payment Amount (₹) 10	
		Payment Method BankAccount	
		Pay	
When to Pay-Pay later			

Bharat BillPay logo, when used on net-banking or website etc. should be present on the top right-hand corner of the page with optimum visibility

	1024 pixels
	BILLBAT
← Select Biller	
Prepaid Recharge Postpaid Bill Payment     Postpaid Mobile Number     XXXXXXXXXX	
Operator XXXXXXXXXX	*
** By using this service, you provide your consent to add this biller registration. This will be used to felch your current and future bill details from this biller for presenting to you for payment.	
Pay	

## Mobile App landing page

The Bharat BillPay logo, when used in a mobile app, should be present on the top right-hand corner of the page with optimum visibility.

320 pixels	320 pixels	320 pixels	
🖬 🖉 🖉 📕 11:59	S 49 11:59	🖾 🛛 🚺 🖬 14:45	
🛧 🛧 ර	n 🔨 Ö	🛧 🔸 ර	
BHARAT BILLPAY PAYMENT SYSTEM	BHARAT BILLPAY PAYMENT SYSTEM	BHARAT BILLPAY PAYMENT SYSTEM	
From Account		From Account	
Available Balance	Biller Coverage IND Biller Category	Category Gas	
Category ~	Electricity Biller Name ABC	Biller ABC	
Amount	Mobile Number for SMS /	CA Number XXXXXXXXXX	
PROCEED CANCEL	Consumer No XXXXXXXXXX	Amount 686	
	<b>8U</b> 4728[	CONFIRM EDIT	
1 0 0	GET DETAILS		

Selection of Biller

Bill Fetch

The Bharat BillPay logo, when used on a website, should be present on the top right-hand corner of the page with optimum visibility.

		1024 pix	kels		
					120 pixels
NetBanking					<b>BHARAT</b> BILLPAY
My Bills	Bharat Bill Pa	ayment System (BBPS) Billers	6		
My Billers		biller from category, location and the specific l		ering biller name that you	wish to add.
Bharat Bill Payment 🛛 🔻					
BBPS Instapay	BBPS Billers				
Query Transaction	Biller	Category		Biller Name	3
Check BBPS Complaint status	Select Biller			Select Biller	
Complaint History	Category*	== Select Biller Category ==	▼	Biller Name*	My Postpaid
complaint motory	Location	== Select Biller Location ==	Ŧ		
Raise Service Complaint	Location	Gelect Diller Location	-		

Selection of Biller

Bharat BillPay logo, when used on net-banking or website etc. should be present on the top right-hand corner of the page with optimum visibility

		1024 pixels	
			BHARAT BILLPAY
Cost Paid	Prepaid		
Payment Details My Postpaid		Mobile No :: XXXXX XXXXXX Account No :: XXX-XXXXXX Invoice No :: XXXX-XXXXXX Invoice Date :: 24/04 Due Date :: 24/06	
	Back	Continue	

Bill Fetch

Bharat BillPay logo, when used on net-banking or website etc. should be present on the top right-hand corner of the page with optimum visibility

1024 pixels				
				BILLPAY
	←View & Pay			
	My Postpaid		When To Pay Pay Now	<u></u>
	Mobile Number Customer Number		Payment Amount (₹) 10	
			Payment Method BankAccount	
			Pay	
w	Then to Pay-Pay later			

Bharat BillPay logo, when used on net-banking or website etc. should be present on the top right-hand corner of the page with optimum visibility

	1024 pixels
	BHARAT BILLPAY
← Select Biller	
Prepaid Recharge Postpaid Bill Payment     Postpaid Mobile Number     XXXXXXXXXX	
Operator Postpaid	
** By using this service, you provide your consent to add this biller registration. This will be used to fetch your current and future bill details from this biller for presenting to you for payment.	
Pay	
-	

# Improper Usage

The Bharat Billpay logo is designed for optimal visiblity, where the mnemonic and the font work in tandem when used in the form showed on the previous slide. But the examples given on this page show incorrect usage of the logo by editing the typeface, colour or placement of the unit.



## Improper Usage

The Bharat Billpay logo is designed for optimal visiblity, where the mnemonic and the font work in tandem when used in the form showed on the previous slide. But the examples given on this page show incorrect usage of the logo by editing the typeface, colour or placement of the unit.

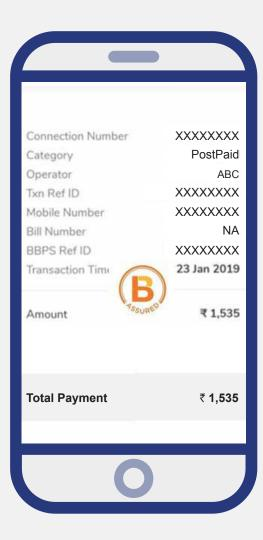




The Be-assured logo must be used on successful bill payment receipt and confirmation page across all channels


### **Mobile Confirmation Page**

B Assured logo will appear on the confirmation page in a white background.



### Mobile Confirmation Page

B Assured logo will appear on the confirmation page in a white background.



### **Online Recipt**

B Assured logo, when used on an online receipt, should be present on the top left-hand corner of the receipt with optimum visibility.

NetBanking



#### **BBPS - Payment Confirmation**

Thank You. We have received your payment request. Please quote your Transaction Reference ID for any queries for the below payment.

Transaction Details	
Name of the biller	PostPaid
Mobile number	XXXXXXXXX
Bill Number	XXXXXXXXX
Bill Date (dd/mm/yyyy)	29/06/2017
Bill Due Date (dd/mm/yyyy)	29/06/2017
Transaction Ref ID	XXXXXXXXX
Registered Mobile Number	XXXXXXXXX
Payment Mode	Internet Banking
Payment Channel	Internet Banking (Logged In)
Bill Amount	10.00
Customer Convenience Fee	0.00
Total Amount	10.00
Transaction Date and Time	29/06/2017 23:17:03
Status	PAID

Print This Page

Make Another Payment

### Receipt

B Assured logo applicability on the receipt of online and offline.



# Paper Receipt

B Assured logo, when used on a paper receipt, should be present on the top right-hand corner of the receipt with optimum visibility.

	210 n	nm	
			B
	Payment R	eceipt	PSSURED Date: 2017-10-10
Goregaon, 400063 India Phone: 1800 266 3090 Email: info@wowsolutions.in CIN:U74999MH2009PTC196937			Receipt #:1586 Payment
Payment Mode: Cash		Subscrib	per/Received From:
Foundary	Amount (INR)	GST @18% (INR)	Total (INR)
Service			

# **OTHER SERVICES**

Font colour and font type for all the communication creative in press, digital, social media and electronic channels to be as per the brand guideline.

Bharat BillPay logo must be used while Transaction Status Query Screen on net-banking, app, website etc. and should be present on top right-hand corner of the page with optimum visibility

		1024 pixels			
					BHARAT BILLPAY
Query Transaction	Query Transaction You can verify the status of your Online T	iransaction by entering your mobile number or tran	isaction refild		
Check Completive Trans.	Check your transaction status usin	ng Mobile number or Transaction Ref ID			
Campions Honey	Enter Mobile no	Select From Date	<b></b>	Select To Date	<b>*</b>
	Enter Transaction Ref. Id	(OR)			
					SUBMIT

Transaction Query

Bharat BillPay logo must be used on lodge/raise Complaint screen on net-banking, app, website etc. and should be present on top right-hand corner of the page with optimum visibility

	1	024 pixels	
			BHARAT BILLPAY
Query Transaction	BBPS - Raise Complaint Select service type of complaint		
Raise Complaint	Enter Details to Raise Complaint		
Charle Complaint Itomas	Mobile Number	Type of Complaint	Participation Type
Compluted History		Service	Select Participation Type
	Service Reason  Select Service Reason	Description	
			SUBMIT

Raise Complaint

Bharat BillPay logo must be used on Complaint Status check screen on net-banking, app, website etc. and should be present on top right-hand corner of the page with optimum visibility

	10	024 pixels	
			B BHARAT BILLPAY
Query Transaction	Check Complaint Status STEP 1 - Please enter Complaint ID and select type of co	omplaint.	
Raise Service Compliant	Check complaint status using Complaint ID		
Check Complaint Status			
Completion researcy	Complaint ID	Type of Complaint	
		Select Type Of Complaint	•
			SUBMIT

Complaint Status

Bharat BillPay logo must be used while Transaction Status Query Screen on net-banking, app, website etc. and should be present on top right-hand corner of the page with optimum visibility

		1024 pixels			
					BHARAT BILLPAY
Query Transaction	Query Transaction You can verify the status of your Online Ti	ransaction by entering your mobile number or tr	ansaction ref ld		
Rabe Service Completes	Check your transaction status usin	g Mobile number or Transaction Ref ID			
Charle Completive Notice		g			
	Enter Mobile no	Select From Date		Select To Date	
Compliant Halory		DD/MM/YYYY	首	DD/MM/YYYY	<b>**</b>
	2 2 2 2 2 2 2	(OR)			
	Enter Transaction Ref. Id				SUBMIT

Transaction Query

Bharat BillPay logo must be used on lodge/raise Complaint screen on net-banking, app, website etc. and should be present on top right-hand corner of the page with optimum visibility

	1	024 pixels	
			BHARAT
Query Tomaction	BBPS - Raise Complaint Select service type of complaint		
Raise Complaint	Enter Details to Raise Complaint		
Charle Complaint Bonus	Mobile Number	Type of Complaint	Participation Type
Compluted Wassey		Service	Select Participation Type
	Service Reason	Description	
	= Select Service Reason = •		
			SUBMIT

Raise Complaint

Bharat BillPay logo must be used on Complaint Status check screen on net-banking, app, website etc. and should be present on top right-hand corner of the page with optimum visibility

	102	24 pixels	
			BHARAT
Query Transaction	Check Complaint Status STEP 1 - Please enter Complaint ID and select type of com	uptaine.	
Raise Service Completes	Check complaint status using Complaint ID		
Check Complaint Status			
Completion releases	Complaint ID	Type of Complaint	
		Select Type Of Complaint	•
			SUBMIT

Complaint Status

# PARTNER COLLATERAL

Font colour and font type for all the communication creative in press, digital, social media and electronic channels to be as per the brand guideline.

Poster

For any communication that involves Bharat BillPay and your brand, you can use this Poster option to deliver your message. The space on top is for you to use and Bharat BillPay logo at the bottom will be constant that should be followed.



In a 1:1 ratio, the entire Bharat BillPay logo, including the mnemonic, will be used. Use in: MPOS, POS, Bill receipt, Outdoor



In a 1:2 ratio, the entire Bharat BillPay logo, including the mnemonic, will be used. Maintain equal spacing on top and right side of the logo. Use in: Internet/Website, Internet Banking, Outdoor



In a 1:3 ratio, the entire Bharat BillPay logo, including the mnemonic, will be used. Maintain equal spacing on top and right side of the logo. Use in: Internet/Website, Internet Banking, Outdoor



In a 3:4 ratio, the entire Bharat BillPay logo, including the mnemonic, will be used. Use in: ATM, Agent Portal, Bank-branch Portal, Business Correspondent, Outdoor



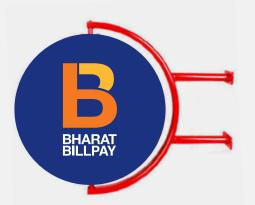
In a 2:1 ratio, the entire Bharat BillPay logo, including the mnemonic, will be used.

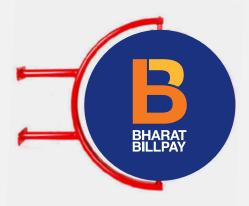
Use in: Mobile app, Mobile Banking, Kiosk, Outdoor



### Flanges

To communicate to your customers that you accept bill payments via Bharat BillPay, you can use this Flange option. The flange has the Bharat BillPay logo indicating that you accept bill payments through Bharat BillPay.







### **Stickers**

To communicate to the customers about using Bharat BillPay to make payments, you can use this Sticker option. The sticker has the Bharat BillPay logo indicating that Bharat BillPay is accepted by you.



Poster

For any communication that involves Bharat BillPay and your brand, you can use this Poster option to deliver your message. The space on top is for you to use while the yellow band and Bharat BillPay logo at the bottom are constants that should be followed. There is space provided for your logo within the yellow band.

17 inch **THIS IS DUMMY COPY** 22 inch BHARAT BILLPAY Connect with us: 🗾 🚹 🛅 \*T&C apply 4.5 inch

In a 1:1 ratio, the entire Bharat BillPay logo, including the mnemonic, will be used. Use in: MPOS, POS, Bill Receipt, Outdoor



In a 1:2 ratio, the entire Bharat BillPay logo, including the mnemonic, will be used.

Use in: Internet/Website, Internet Banking, Outdoor



In a 1:3 ratio, the entire Bharat BillPay logo, including the mnemonic, will be used.

Use in: Internet/Website, Internet Banking, Outdoor



In a 3:4 ratio, the entire Bharat BillPay logo, including the mnemonic, will be used. Use in: ATM, Agent Portal, Bank-branch Portal, Business Correspondent, Outdoor



In a 2:1 ratio, the entire Bharat BillPay logo, including the mnemonic, will be used.

Use in: Mobile app, Mobile Banking, Kiosk, Outdoor



